## ER SERIES TL-15 SAFES









**FINANCIAL** 







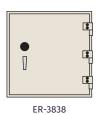


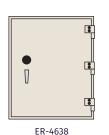
## ER SERIES TL-15 SAFES

#### **Specifications**













**Dimensions and Weights** 

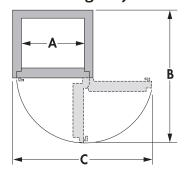
Model	Exterior H x W x D (in)	Interior H x W x D (in)	Weight (lbs)
ER-2426RC*	24 x 26 x 24	22 x 24 x 20	750
ER-3026RC*	30 x 26 x 24	28 x 24 x 20	875
ER-3838	38 x 38 x 31	36 x 36 x 26	1,400
ER-4638	46 x 38 x 31	44 x 36 x 26	1,525
ER-5438	54 x 38 x 31	52 x 36 x 26	1,840
ER-7438	74 x 38 x 31	72 x 36 x 26	2,800

<sup>\*</sup>RC refers to receiving chests for night depositories.

#### **Door Swing Dimensions**

Model	Dimensions (in)		
Model	A	В	С
ER-2426RC	24	493/4	511/8
ER-3026RC	24	493/4	511/8
ER-3838	36	683/4	751/4
ER-4638	36	683/4	751/4
ER-5438	36	683/4	751/4
ER-7438	36	683/4	751/4

#### **Door Swing Projections**





A two movement time lock, alarm package, and various electronic locks are available as options.

Learn More at
bridgemansecurity.com
or call your
Security Expert
Toll-Free
800-334-6060

### The Nationwide Leader in Security Equipment Since 1972

Bridgeman Security Equipment is the foremost leader in manufacturing, distribution, and sourcing of the finest equipment for companies to meet their security needs.

Contact a security expert today:



# BRIDGEMAN SECURITY EQUIPMENT

510 Washington Blvd. Montebello, CA 90640 (323) 724-5880 Telephone (800) 334-6060 Toll Free (323) 727-0236 Fax www.bridgemansecurity.com

Toll-Free (800) 334-6060